CONSTELLATION AERATING FOUNTAIN SPECIFICATIONS

MODEL: The aerator shall be a floating, surface spray aerator with a dual spray pattern; a jetted geyser type center spray surrounded by a fan shaped pattern.

Spray dimensions for the upper pattern are: ______ feet (______ m) in height, and ______ feet (______ m) in diameter.


Spray dimensions for the lower pattern are: ______ feet (______ m) in height, and ______ feet (______ m) in diameter.

PUMPING CAPACITIES: The primary pumping rate of the unit is ______ GPM (______ m³/hr) and the secondary or induced circulation rate is ______ GPM (______ m³/hr).

FLOAT: The float shall be made of seamless, one-piece high-density polyethylene plastic, filled with high density

closed cell polyurethane foam. The float shall be capable

of providing full floatation if the shell is punctured or



www.otterbine.com/constellation

CADdetails

cracked. The float shall have protective pockets for lights and handles molded into the bottom for easy handling. Metal floats or those with an internal void for additional ballast are not acceptable.

IMPELLER: The impeller shall be injection molded from a polyurethane isoplast material with a brass insert. All Aerating Fountain impellers and pumping chambers are interchangeable.

MOTOR: The motor shall be a ______ HP, _____ volt, _____ phase, _____ HZ oil-cooled, submersible motor operating at 3450 RPM or 50 Hz operates at 2875 RPM. The service factor shall be 1.15 except for 5HP 1Ph which shall be 1.00. The motor shall operate in a reservoir of Otterbine oil for continuous lubrication of bearings and for efficient transfer of heat through the motor housing wall. Top mounted motors and water-lubricated motors are not acceptable. The rotor shall be dynamically balanced. The winding (stator) wires shall be covered with class F rated insulation designed for complete immersion in oil. The motor shall be attached to a thermoplastic motor base plate. The motor shall be protected against oil and water leakage by a combination of rotary seals, stationary seals, and molded rubber "O" rings. Motor shall be serviceable.

MOTOR HOUSING: The external motor housing shall be a canister formed from deep drawn 316 stainless steel. The motor base plate shall be constructed of 420 Valox thermoplastic. A Valox boss will provide support and protection for the male electrical connector.

FASTENERS: All fasteners are to be metric and type 304 or 316 stainless steel.

ELECTRICAL CONNECTORS: The electrical connectors shall consist of a receptacle and a plug constructed of non-conductive polymers. The system shall create a vacuum seal when connected and have a threaded nut system as a backup. The plug shall have a keyway and be threaded into the motor base plate. The connector system shall be ETL and UL approved.

UNDERWATER POWER CABLE: The power cables shall be type SOOW specifically designed for underwater use. The conductors shall be flexible, stranded bare copper 12, 10 or 8 gauge, triple insulated to resist moisture, cracking, and softening. The outer jacket of the cable shall be a black CPE material. All underwater connections shall be vulcanized. Power cable shall be able to be furnished in unspliced lengths up to one thousand feet (305m) if necessary.

POWER CONTROL CENTER: The electrical components shall be mounted in a NEMA 4X rated enclosure with an externally mounted disconnect switch, and a MANUAL - OFF - AUTO selector switch. The electrical system for all units (115, 208-230, 380-415 & 460V) shall include a non-reversing 600V rated Manual Motor Controller (MMC) with thermal overload and short circuit trip and 24hr timer. 115, 208-230 volt, single and three phase units shall

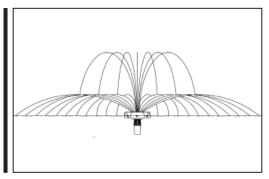
include GFCI (Ground Fault Circuit Interrupter) protection. To operate the GFCI and control circuit on 208-230 volt systems a neutral must be present or an optional control transformer may be supplied. The electrical system shall include a lightning arrester, rated for a maximum of 60,000 amperes discharge.

TESTING: A. Safety - The aerator system shall be tested and approved as a unit. Separate component testing not allowed. Unit must be tested by ETL, ETL-C, CE, UL or other accredited testing facilities. B. Performance - Unit must have independent performance testing provided by the University of Minnesota.

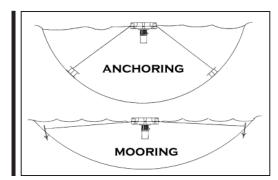
WARRANTY: The warranty shall be five years.

ACCEPTABLE MANUFACTURER: This unit shall be an OTTERBINE Constellation Aerating Fountain manufactured by OTTERBINE BAREBO, INC., 3840 MAIN ROAD EAST, EMMAUS, PA 18049 U.S.A. PH: (610) 065-6018, WER: www.otterbing.com

PH: (610) 965-6018. WEB: www.otterbine.com



CAD Detail: Constellation



Installation Methods

MODEL: CONSTELLATION AERATING FOUNTAIN										
Motor	НР	Spray Height ft (m)	Spray Diameter ft (m)	Pumping Rate* GPM (m³/hr)	Electrical Rating	Running Amps	Maximum Cable Gauge/Length (†Additional cable options may be available)			Shipping Weight**
							12AWG/4mm ²	10AWG/6mm ²	8AWG/10mm ²	weight
3450RPM @ 60Hz	1	UPPER: 4ft LOWER: 2ft	UPPER: 9ft LOWER: 18ft	150 GPM	115V 1Ph	15		150ft	250ft	- 150lbs
					208/230V 1Ph	8.3/7.5	300/375ft	500/600ft	800/975ft	
	2	UPPER: 6ft LOWER: 2ft	UPPER: 14ft LOWER: 28ft	210 GPM	208/230V 1Ph [†]	13.7/12.4	175/225ft	300/375ft	475/575ft	150lbs
	3	UPPER: 9ft LOWER: 3ft	UPPER: 17ft LOWER: 35ft	275 GPM	208/230V 1Ph [†]	15.5/14		250/325ft	425/525ft	155lbs
					208/230V 3Ph	9.7/8.6		500/625ft	800/975ft	
					460V 3Ph [†]	4.3	1000ft			
	5	UPPER: 10ft LOWER: 3ft	UPPER: 18ft LOWER: 36ft	400 GPM	230V 1Ph	23	\geq		300ft	1 60lbs
					208/230V 3Ph	15.1/13.4	200/250ft	300/400ft	500/625ft	
					460V 3Ph [†]	7.2	925ft	1000ft	><	
2875RPM @ 50Hz	1	UPPER: 1.2m LOWER: 0.6m	UPPER: 2.7m LOWER: 5.4m	32.4 m³/hr	220V 1Ph	8.3	99m	160m	259m	68kg
	2	UPPER: 1.8m LOWER: 0.6m	UPPER: 3.7m LOWER: 7.6m	45.3 m³/hr	220V 1Ph	12.6	61 m	106m	168m	68kg
	3	UPPER: 2.4m LOWER: 0.9m	UPPER: 4.6m LOWER: 9.6m	59.3 m³/hr	220V 1Ph	13.5		99m	160m	70kg
					380/415V 3Ph [†]	4	305m			
	5	UPPER: 2.4m LOWER: 0.9m	UPPER: 4.6m LOWER: 9.6m	59.3 m³/hr	380/415V 3Ph [†]	4	236m	305m		73kg

*Induced Circulation is 10X the Pumping Rate. ** Shipping weights are estimates and include unit, power control center and 50ft (15m) of cable. (50Hz units do not receive power control center.) Minimum operating depth is 30in (75cm). 415V and 575V units available upon request. Spray performance and pumping rates are approximate and may vary due to voltage, elevation and relative humidity. Specifications are subject to change.